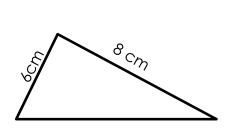
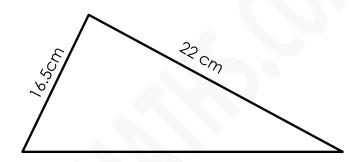


Proving triangles are similar using lengths

Q1 Prove that these two triangles are similar.

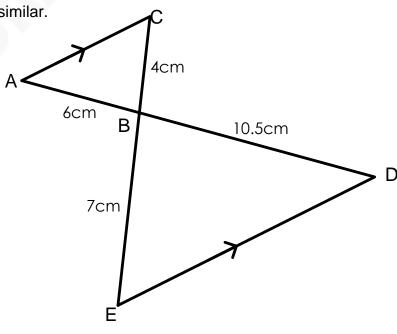




Q2

AB = 6cm, BC = 4cm, BD = 10.5 cm and BE = 7cm

Prove that triangles ABC and BDE are similar.



www.BIGBRAINMATHS.com



BIGBRAINMATHS

